
2015-2016 Jazz Band Audition Etudes

Guitar


Schedule a time with Mr. Fairweather like you would a lesson. Going to both parts of this audition will give you credit for 1 lesson. Perform the Jazz Audition Scales along with these pieces of music. Tempos indicated are target tempos; if you're a little short that's okay. Phrasing and line (dynamic) shaping or shading is encouraged. Please ask the director questions before the audition so you can play better at your audition.

Reading notation on guitar helper section.


Most guitar players read tabs instead of notation. That's fine, but there will be times in jazz band when you need to play a part with written notation. Here's a chart that relates the strings to the lines and spaces on the staff.



Part 1 Jazz Audition Scales



Part 2 Musical Excerpts Straight Eighth Note Style Quarter Note =135







Swing Style Quarter note = 152



next page

Melody in a Swing Style- quarter note= 130-150

Notice you have a repeat sign. 1st time through play the melody as written; 2nd time through ignore the melody and comp the chords using quarter notes for your rhythm. Try using voicings that outline the most important notes of the chords (3rd and 7th). Note names are provided above each chord, you will have to work on the transitions between the chords. This usually means you may need to find these notes in the middle of the fret board somewhere. Chord notes will be listed top notes first. Find a hand shape that will be easiest to transition between chords.



Part 3 Group Audition Please come to the group part of this audition. Be ready to sight-read tunes in a group setting.